


by Doreen Cronin



**Summary Activity Sheet** 

Complete the summary of the story below before cutting it out. Then cut out and glue the cow pieces to create your own cow craft. Don't forget to display your work around the school!

My Sum	mary of ( Cows Th	at Type	lack, Mod	0

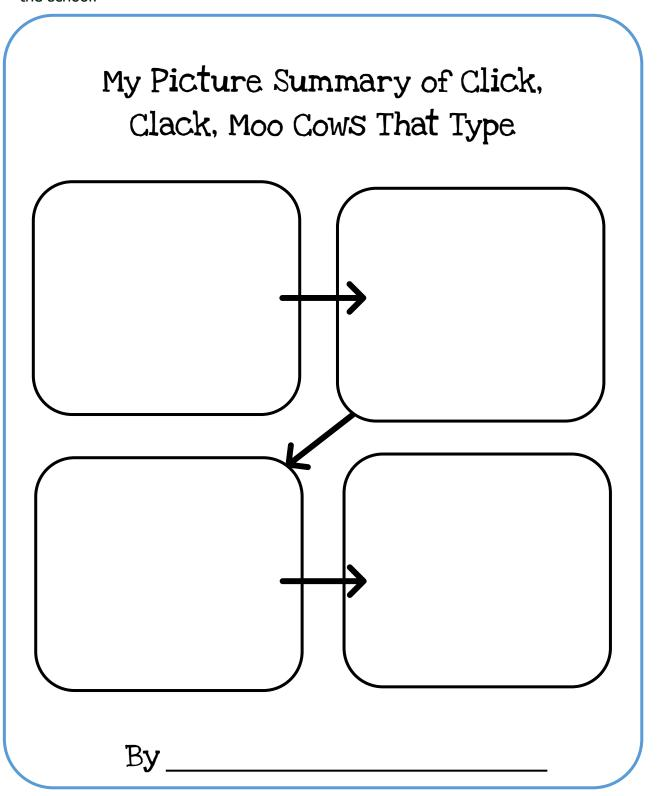



by Doreen Cronin



**Summary Activity Sheet** 

Complete the summary of the story below before cutting it out. Then cut out and glue the cow pieces to create your own cow craft. Don't forget to display your work around the school!



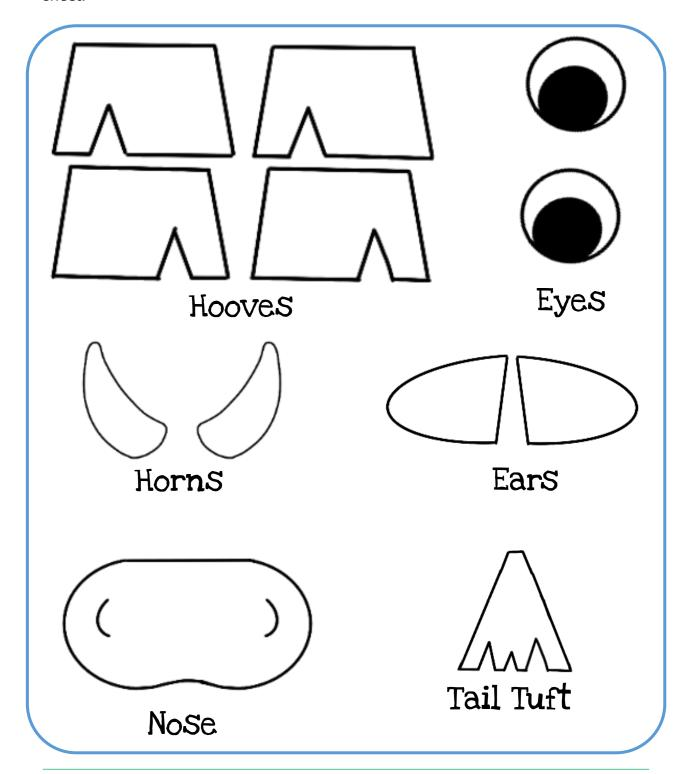



by Doreen Cronin



**Summary Activity Sheet** 

Cut out the pieces below. You will also need to cut our 4 even white strips for legs and arms and one small white strip to attach the tail tuft to the body. Use black paper or a colouring utensil to create black spots on your cow. Attach the pieces to your summary sheet.





by Doreen Cronin



**Summary Activity Sheet** 

Cut out the pieces below. You will also need to cut our 4 even white strips for legs and arms and one small white strip to attach the tail tuft to the body. Use black paper or a colouring utensil to create black spots on your cow. Attach the pieces to your summary sheet.

